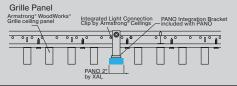


#### **PERFORMANCE**

- · Lengths coordinates with Woodworks® Grille ceiling panel
- Up to 109lm/W
- High performance opal cover
- Remote mountable LED driver
- Damp rated

### WoodWorks® Grille Ceiling System Integration



#### **REMOTE MOUNTING**

Quick and easy electrical connection

REMOTE MOUNTING





link to page

# **ARMSTRONG CEILING TYPES**

WARM, AESTHETIC ROOMS

WT5 - WOODWORKS® GRILLE TEGULAR 15/16



WLS - WOODWORKS®
GRILLE SOLID WOOD PANELS



WT5 - WOODWORKS® GRILLE TEGULAR-VERTICAL SLATS



WLV - WOODWORKS® GRILLE VENEERED PANELS













#### **Catalog Number Example**

PANO2-WWG-WH-PS-OP-27K-C80-UNV-010V-0425LF-ST-08FT

**A** RANGE

**G** COLOR

Black

**(3)** LENS

G CCT

**G** CRI

3000K

3500 K

CRI > 80

CRI > 90

HP opal cover

**B** CEILING TYPE

WoodWorks® Grille

**O** POWER FEED LENGTH

4' standard integrated

PANO 2" PANO2

please contact your Armstrong® ceilings rep for the Integrated Light Connection Clip for the specified ceiling type

WWG

 $\mathsf{B}\,\mathsf{L}$ 

ΟP

30K

3 5 K

C80

C90

**①** VOLTAGE

120V / 277V UNV

DIMMING

0-10V1% 0 1 0 V

OUTPUT LM/FT

425 lm/ft 100% I 0425LF

SHAPE / PATTERN

Linear / straight ST

DIMENSIONS IN FT

0 4 F T

fixture replaces full length of ceiling panel; please see table on next page

## PS 41 five....

4 lixture	0461
6' fixture	0 6 F T
8' fixture	08FT

and fixture length dimensions



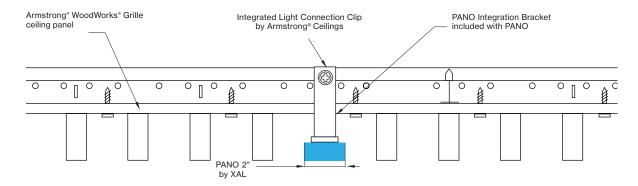
### **Technical data**

	SIZE TYPE	LED COLOR TEMPERATURE	INPUT WATTS	DELIVERED LM TOTAL	LIGHT DISTRIBUTION	DELIVERED LUMEN DIRECT	OPTICAL EFFICIENCY	LUMINAIRE EFFICACY
PANO 2"								
e LED	8' opal	40K	20.3W	2200 lm	100% down	2200 lm	70%	108 lm/W
e <sup>2</sup> LED	8' opal	40K	31.2 W	3400 lm	100 % down	3400 lm	70%	109 lm/W
e²+ LED	8' opal	40 K	44.7 W	4800 lm	100% down	4800 lm	70%	107lm/W
G- LLD	o opai	4010		40001111	100 /0 dOWII	48001111	1070	107 1111/ VV

for 27 K, 30 K or 35 K multiply Im value by 0.96

## WoodWorks® Grille Ceiling System Integration

(for more ceiling options, please see CEILING OPTIONS pages)



## Available lengths for ceiling types

CEILING TYPE	2FT	4FT	6FT	8FT
WoodWorks® Grille Tegular 1/16	23.375"	47.375"	n/a	n/a
WoodWorks® Grille Tegular 15/16	23"	47"	n/a	n/a
WoodWorks® Grille Classic	23"	47"	71"	95"
WoodWorks® Grille Forte	*23"	47"	71"	95"
WoodWorks® Linear Solid Wood panels	*23"	*47"	*71"	95"
WoodWorks® Linear Veneered panels	*23"	*47"	*71"	95.25"

<sup>\*</sup>Woodworks ceilings are not available in this length. Wood panels need to be cut in the field to fit this length.

### INTEGRATED LIGHT CONNECTION CLIP

Armstrong® Ceilings Integrated Light	visit
Connection Clip	armstrongceilings.com /linearlighting

please contact your Armstrong Ceilings rep

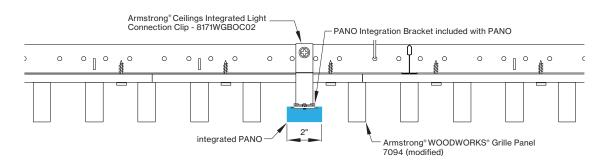
## WoodWorks® ceiling systems


XAL PANO is only approved for Armstrong® WoodWorks Grille Tegular 9/16, WoodWorks Grille Tegular 15/16, WoodWorks Grille, WoodWorks Linear Solid Wood panels and WoodWorks Linear Veneered panels ceiling systems. Refer to armstrongceilings.com for installation instructions related to the ceiling products.

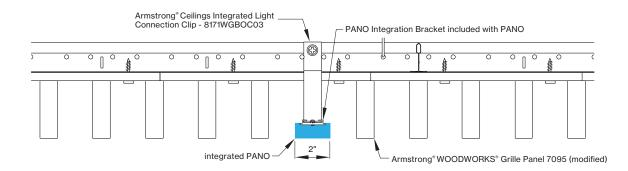
**PANO 2"** 

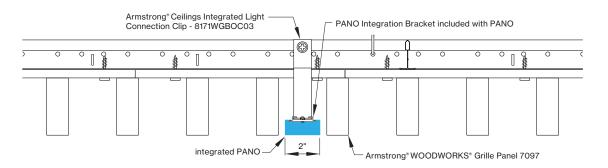
#### WWG - ARMSTRONG® WOODWORKS® GRILLE PANELS

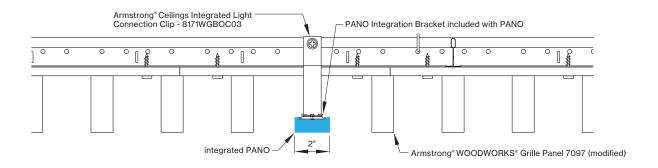
WWG view from below



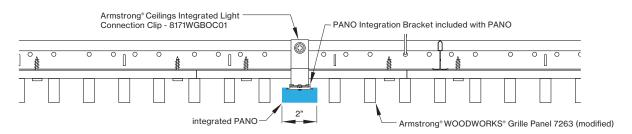


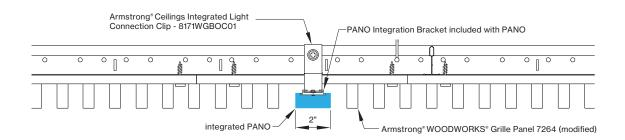


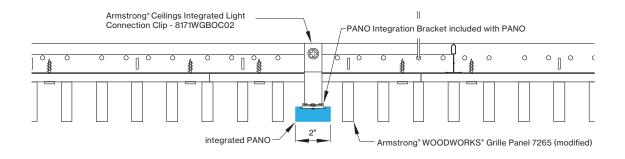


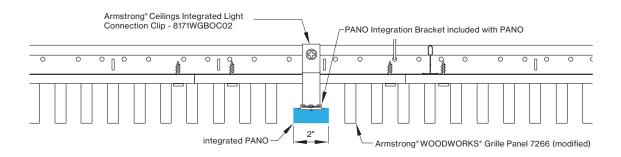


#### WWG - ARMSTRONG® WOODWORKS® GRILLE PANELS cont'd









### **PANO** mounting instructions

Get access to the PANO mounting instructions faster by scanning the QR code.

https://www.xalusa.com/resources/cut-sheets/pano

